

Social Spaces

Promoting Sociability Among Seniors in High-rise Buildings

Acknowledgements

This project was made possible thanks to the financial support of AMS Healthcare.

We would also like to thank the members of our advisory board and key project partners, as well as all of the industry stakeholders and NORC residents who offered their time and ideas as participants in our co-design engagements.

OpenLab Team:

Jen Recknagel Craig Madho Melissa Frew Tai Huynh

Humanics Lab Team:

Analysis, visual design, and research by Kathleen Fu, who is a Graduate Student at the University of Waterloo's School of Architecture and a researcher at Humanics Lab.

Strategic direction and design by Jonathan Enns, who is an Assistant Professor at the University of Waterloo and director of Humanics Lab.



How to cite: Humanics, & UHN OpenLab (2020). Vertical Aging: The Future of Aging in Place in Urban Canada, Social Spaces (No. 3). UHN OpenLab. http://verticalaging.uhnopenlab.ca/wp-content/uploads/2021/10/SocialSpaces_21-10-8.pdf [verticalaging.uhnopenlab.ca]



UHN OpenLab is a living laboratory for transformative ideas that can improve the health of Canadians. Its transdisciplinary approach brings together clinicians, patients, researchers, designers, and policymakers to tackle pressing issues at the intersection of health and society.



AMS works to advance a Canadian healthcare system through innovation and technology while remaining rooted in compassion and our medical history. We convene networks, develop leaders, and fund crucial activities in medical history, healthcare research, education, and clinical practice. Our work helps improve care for all Canadians.

Contents

- 5 Introduction
- 6 Illustrated Building Inventory
- 17 Detailed Building Audit
- 31 Illustrated Literature Review
- 46 Imagined Configurations

This paper is the third of three projects exploring high-potential solutions that can help shape the future of aging in place in urban Canada. They take the decades old concept of a naturally occurring retirement community (NORC) and reimagines it within the context of the tech-driven world of today and the near future.

Introduction

Beginning with population level trends on location and typology - we are working to better understand where seniors choose to live, and how architectural modifications might empower more vibrant communities.

Seniors are the fastest growing segment of the Canadian population, and they are increasingly moving to urban areas. In 2016, approximately 4 million Canadian seniors (66 percent) lived in census metropolitan areas, a 21% increase from just 5 years earlier.^{1,2} This trend is expected to intensify over the next two decades as senior populations double in size.¹

Increasing urbanization has given rise to the phenomena of naturally occurring retirement communities (NORC) buildings: seniors downsizing into co-ops, condos and rental buildings not originally built for seniors. Nowhere is this phenomenon more apparent than in Toronto where there are 489 high-rise NORC buildings where over 30 percent of residents are seniors.

Nevertheless, for many seniors the actual experience of aging is typified by a sense of loneliness and isolation. A widely referenced meta-analysis from 2010 found that social isolation exceeds obesity and physical inactivity as a risk factor for mortality.³ Furthermore, a 2014 report found that a lack of a supportive social network is linked to a 60% increase in the risk of dementia and cognitive decline, as well as increased risk of developing mental health issues, further perpetuating cycles of isolation.²

The sciences of Situated Cognition and Environmental Psychology tell us that the design of our physical spaces matters more to psycho-social states of well being then ever previously imagined.^{4–6} Flexible designs that embrace changes in individual needs and capabilities foster more satisfied, trustful and sociable communities.⁷ The design of functionally suitable and accessible shared spaces can either help or hinder the social wellbeing of the community as a whole.⁸

If the design of space can be one of the most powerful solutions to the challenges of loneliness, isolation and quality of life, how might we retrofit existing high-rise buildings to improve sociability amongst senior residents?

This paper aims to understand the stock of rental apartment buildings that qualify as NORCs from a spatial and environmental standpoint, and presents a series of design opportunities to inform future 'social retrofits'. The report is broken down into four sections:

An Illustrated Building Inventory: a visually typology of the most common traits in NORC buildings across the City of Toronto.

A Detailed Building Audit: which explores three NORC buildings and documents how spaces are utilized for social interaction.

An Illustrated Literature Review: which explores evidence-based design features that can be used to increase social interactions and reduce social isolation.

Imagined Configurations: a playful imagining of design features to improve sociability amongst seniors, including outdoor spaces, entryways and lobbies, corridors, elevator landing spaces, and stairwells.

Illustrated Building Inventory

Methodology

The first step taken in understanding NORC's in Toronto from an architectural standpoint was to perform a visual audit of NORC buildings in the city. As a starting point, this project looked at rental apartment buildings that have a high density of senior residents and qualify as NORCs. Approximately 175 of the 319 buildings are apartment rentals. These were filtered through a list of architectural building traits, which are outlined in the sections to follow.

The data used was retrieved from the Toronto Central Local Health Integration Network (LHIN), who used the Registered Persons Database to isolate postal codes in which there are a high density of senior residents. In this case, high-density is defined as postal codes that have more than 100 seniors residents over 65 years old, and a density greater than 30% seniors.

Once the postal code data was filtered, manual validation of each building was conducted by OpenLab using Google search, Google Maps, and telephone calls with property managers to confirm that each postal code represented a single building and to discern key elements of the property.

Key Limitations:

The data captured is what was publicly reported, and is an approximate picture of where seniors live in the TCHIN. Retirement homes and long-term care institutions were not included. In some cases, buildings had multiple postal codes,

which is the result of being built on adjacent plots of land that previously held separate addresses. Some postal codes contained both mid-rise buildings and surrounding houses. These 'mixed' postcodes were excluded. Lastly, the data captured included what was available within the TCLHIN boundary and is not inclusive of the rest of the City of Toronto or the Greater Toronto Area.

Architectural Filtering:

The objective of PART I was to determine the most common building traits in NORCs. Each building was manually mapped based on their postal codes and, using a combination of satellite imagery and Google Streetview, each building was evaluated based on the following characteristics:

- Typology
- Building Height
- Green Space
- Proximity to street
- Base program
- Exterior materiality
- Balconies
- Style
- · Building access
- Fenestration

This method of analysis provided an overview of the an average NORC building looked like (See page 15) and, using the data generated in the building audit, 3 buildings were selected for further investigation and documentation in PART II.

NORC Building Traits

TYPOLOGY

For this study, buildings were categorized by a formal typology, referring to their general shape and configuration. Classifying buildings into types helps to convey a sense of scale and provides information on how residential units may be organized on a given site.











ROW HOUSE

 Row of houses joined by common sidewalls



MID-SIMPLE

- Mid-rise height
- Simple box-like form

MID-ARTICULATED

- Mid-rise height
- Irregular building floorplate

LONG BAR

- Mid-rise height
- Elongated rectangular floorplate

TALL BAR

- High-rise height
- Elongated rectangular floorplate

TALL TOWER

- High-rise height
- Rectangular or square shaped floorplate

BUILDING HEIGHT

The number of stories in a building including the ground floor. This is important for distinguishing between low-rise, mid-rise, and high-rise buildings.



<3 FLRS

• 3 floors or less



3-4 FLRS

• Between 3 and 4 floors



5-6 FLRS

• Between 5 and 6 floors



7-11 FLRS

• Between 7 and 11 floors



12-20 FLRS

• Between 12 and 20 floors



>20 FLRS

• 20 floors or higher

NORC Building Traits


GREEN SPACE

Outdoor spaces are measured based on their size and percieved function. Outdoor spaces have the potential to provide opportunities for socialization and the capacity to host events for tenants.



o aesthetic

 No aesthetic or functional green space



SMALL

• Only aesthetic green space available



MEDIUM

 Appropriate and proportioned for small family-sized activities



LARGE

 Appropriate and proportioned for effectively hosting large events



X-LARGE

• Appropriate for wandering

PROXIMITY TO STREET

The distance between the building relative to the main street/road, which indicates how easily accessible the building is for both vehicles and pedestrians.



ON

 Located directly off of main street/road



CLOSE

 Located close to main street/ road



REMOVED

 Located far from main street/ road

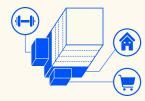
BASE PROGRAM

How the ground floor of a building is used (whether it is designated for residential purposes only or if there are other commercial/community amenities).



RESIDENTIAL

 Ground floor dedicated to residential use only



MIXED

 Ground floor has commercial, retail, or other space (i.e. grocery store, pharmacy, community services, etc.)

NORCs Building Traits

EXTERIOR

The exterior finish of the building.



BRICK

 Brick exterior (most commonly red or white)



STONE

• Stone finish



CONCRETE

Concrete finish



HYBRID

• Combination of multiple exterior materials

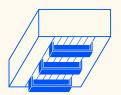


OTHER

• Unidentified exterior finish

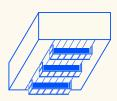
BALCONIES

This trait identifies the type of balcony present on a building. Balconies are semi-private spaces that give tenants a place to hang out, but also provide a visual connection to their neighbours. Think of a balcony as the urban equivalent of the front porch.



OUTBOUND SOLID

- Balconies protrude outwards
- Opaque material



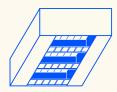
OUTBOUND TRANSPARENT

- Balconies protrude outwardsGlass or other transparent
 - material



INBOUND SOLID

- Balconies pushed inwards
 - Opaque material



INBOUND TRANSPARENT

- Balconies pushed inwards
- Glass or other transparent material



NONE

No balconies

NORC Building Traits

STYLE

The architectural style of a building focusses on the aesthetic features of a building that make it visually identifiable and convey a sense of the era the building was constructed.



HISTORICAL

 Decorative facade
 Building or structure has some sort of "historical value" or unique elements



HIGH-MODERN

- Horizontality
 Expressive planes such as an evacuated base, solid vs. void
- Expressive balconies
 Expressive plan with simple elevation (drum & crescent buildings)



UTILITARIAN MODERN

- Lack of expressive elements
- Often brick finish with punched windows
 Flat roof



HIGH-MODERN

- Formal exuberance
 Historical references
- Constructed after 1975



CONTEMPORARY

- Systematized facade
- Newly constructed apartments

BUILDING ACCESS

Whether a building has a common entrance or if individual tenants have their own entrance.



COMMON

• Single entrance for building



INDIVIDUAL

 Units have their own entrances

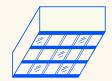
FENESTRATION

The fenestration of the building refers to the openings within the building envelope. In this case, window types were split into 3 categories:



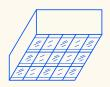
PUNCHED

• "Hole-like" opening in the wall allowing light to pass through



WINDOW WALL

- Glazing is placed between floor slabs
- A break is created between the floor slab and the window



CURTAIN WALL

 Glazing is attached to the outside of the floor slab

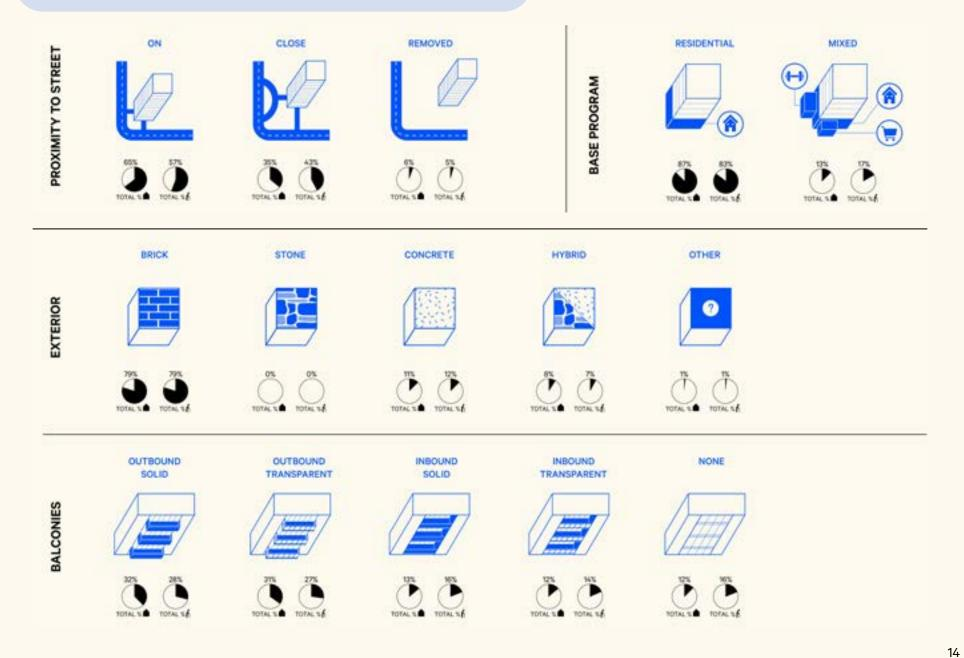
NORC Building Traits:

Summary of Findings

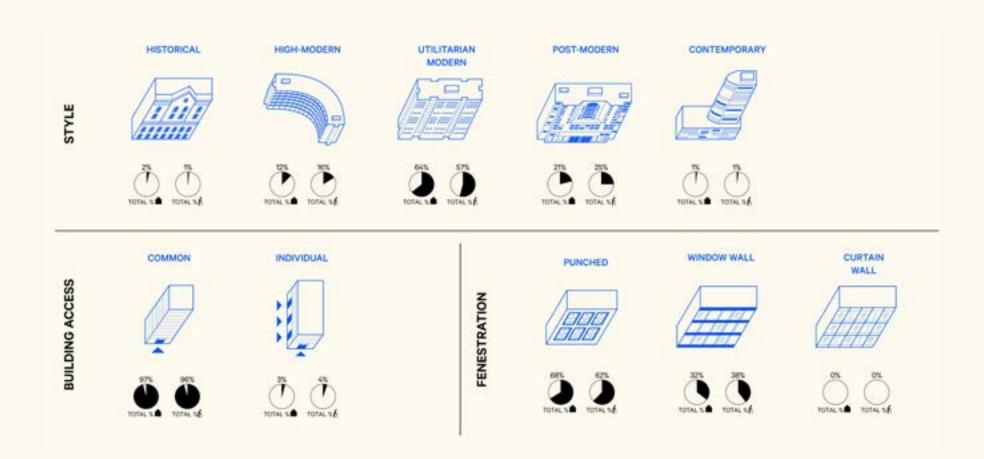
NORC Building Traits - Summary Of Findings

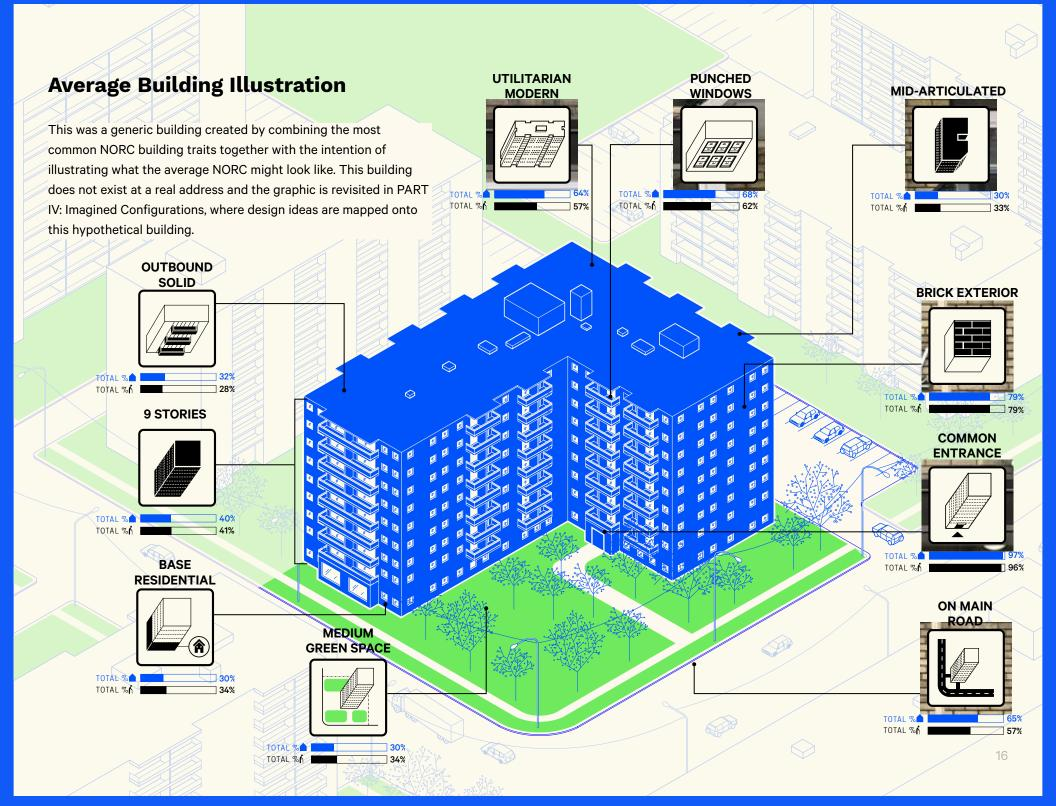


NORC Building Traits - Summary Of Findings



NORC Building Traits - Summary Of Findings





Detailed Building Audit

Methodology

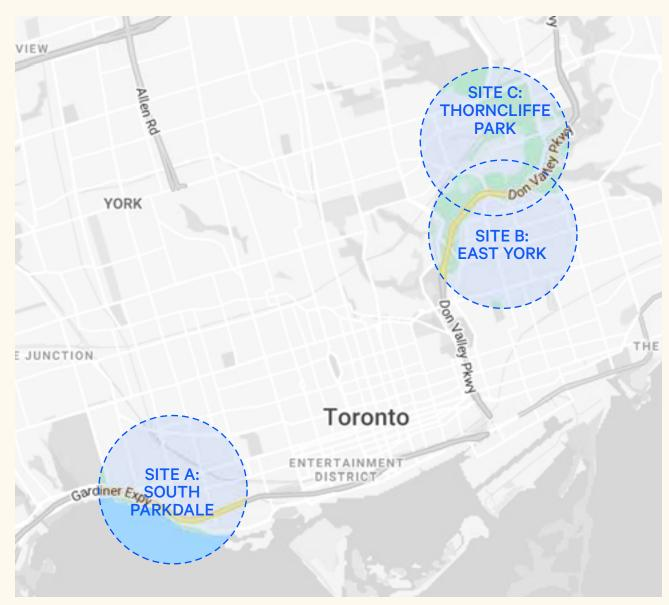
Based on the data generated in PART I, the most common architectural building traits for NORCS in Toronto were determined. Three buildings that contained the majority of these traits were then selected for further analysis:

• Site A: South Parkdale

• Site B : East York

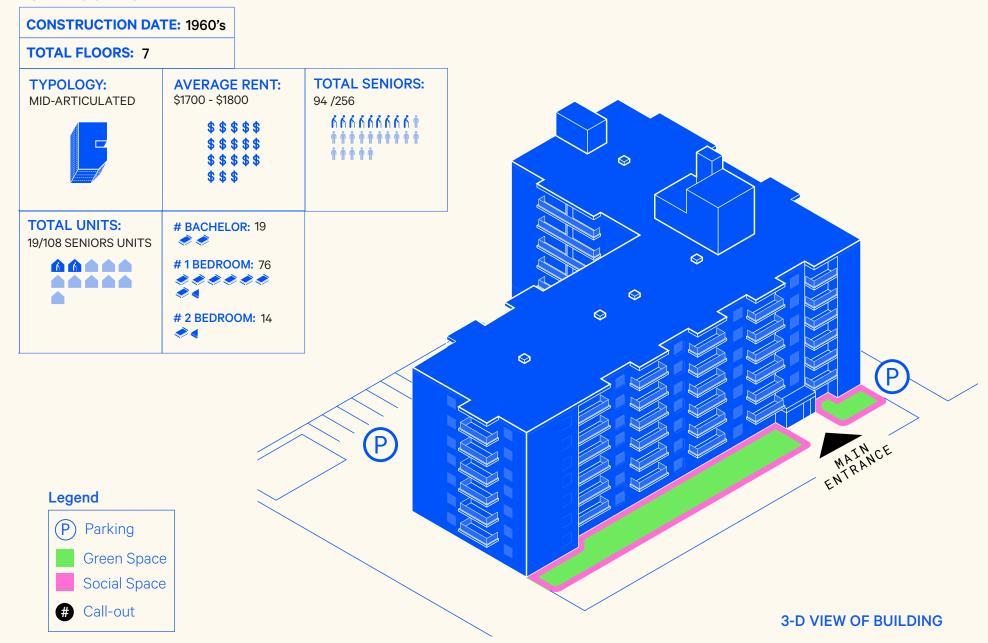
• Site C : Thorncliffe Park

The objective of this research phase was to examine how buildings perform in terms of how spaces are occupied and to identify how seniors are utilizing spaces for social interaction. Another objective was to identify pain points within each building and areas that could become opportunities for a potential retrofit project.



Site Map (*Image via Google Maps)

BUILDING STATS



Key Observations

The South Parkdale site was characterized by:


- The primary social spaces of the building were the outdoor spaces facing the street
- Chairs and tables were put out on the lawn during spring and summer months
- · Some residents enjoy activites like gardening
- The laundry room was where many residents like to bring their coffee and socialize while folding clothes
- The lobby had a small ledge for sitting, a tv screen that displayed general notices about the apartment, as well as a vending machine. This was a main space for greeting the neighbours and getting the mail
- Small events are organized in the lobby (i.e. Christmas party)
- The building manager was the most proactive in facilitating social events

Pain points observed:

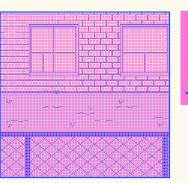
- There was no designated games room or lounge located in the building
- Many of the older residents preferred to stay in their units
- Children were discouraged from playing in corridors
- Outdoor spaces were not utilized during the colder months of the year
- Balconies are fenced off to fend off pigeons, which looks quite unpleasant and hostile
- The building could be improved by new carpeting and paint

SUCCESSFUL VS. UNSUCCESSFUL SPACES

1 OUTDOOR SPACE





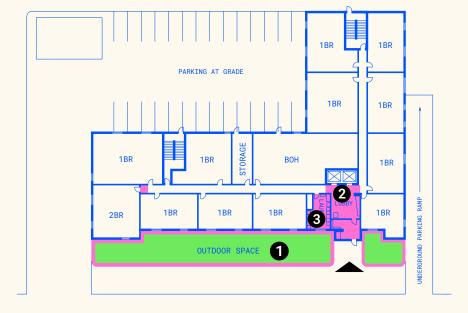


Outdoor space was not utilized in colder months

Tables and chairs brought out during warm seasons to celebrate holidays like Canada Day

Movie and sports tournament screenings are organized for the residents and children

GROUND FLOOR PLAN



TYPICAL UPPER FLOOR PLAN





2 LOBBY



3 LAUNDRY ROOM



4 PLAYING DISCOURAGED IN CORRIDORS



5 MANY SENIORS DO NOT LEAVE THEIR APARTMENTS



UNIT FLOOR PLAN



5 BACHELOR UNIT LAYOUT [368 SQ. FT]

Each apartment has its own radiator while 1 bedroom and 2 bedroom units above the ground floor also have balconies. According to a senior tenant, the balcony is an enjoyable space for sitting and watching cars and people go by.

The window inside the apartment generally provided a great view of the neighbourhood and the lake beyond.



4 TYPICAL CORRIDOR

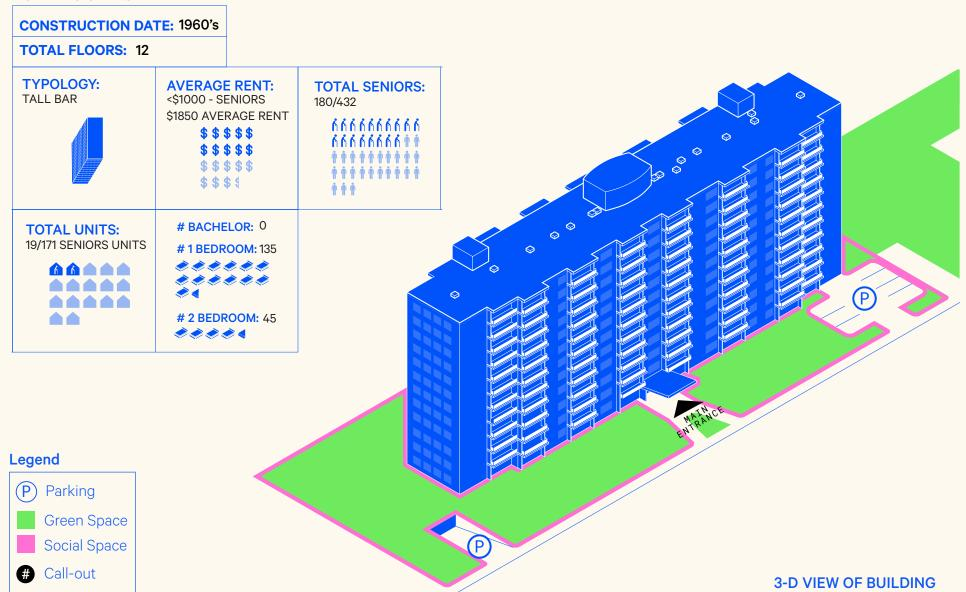
The corridor was generally dark and painted dully. The lighting was unevenly distributed along the length of the hallway, which created zones that were much darker than others.



6 THRESHOLD PERSONALIZATION

Tenants are technically not allowed to to decorate doorways; however, the building manager allows it and believes it is important for residents to express themselves.

BUILDING STATS



Key Observations


The East York site was characterized by:


- The building had a much larger outdoor space in comparison to the other sites.
- The outdoor space was used for an annual Summer BBQ organized by the property managers
- Landscapers were hired to plant flowers and maintain planting in the outdoor spaces
- The ground floor lobby had seating, some artwork, and residents enjoy sitting there
- The lobby was used for an annual Christmas party for residents
- Some residents tended to socialize in the laundry room as well

Pain points observed:

- There was no designated games or lounge space in the building
- The upper mezzanin level was underutilized, mainly because there was no seating
- Outdoor spaces were underutilized during the colder months
- Balconies were fenced off for pigeons which does not look visually appealing

SUCCESSFUL VS. UNSUCCESSFUL SPACES









OUTDOOR EVENTS - SUMMER BBQ

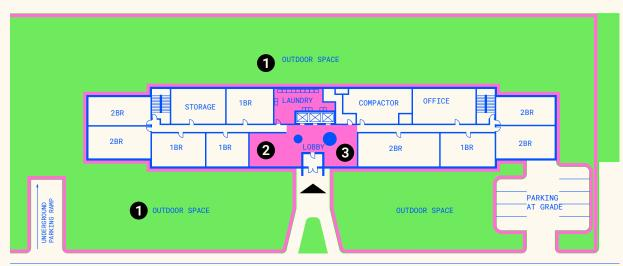
Outdoor spaces were activated in the warmer months, and underutilized during colder weather.

2 LOBBY

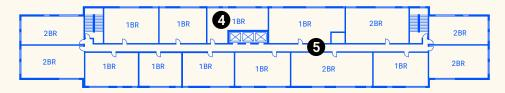
Seating in the lobby was typically where residents like to sit and chat or to wait for their ride to arrive.

The decor of the space is slightly reminescent of a park (i.e. park bench, pine cone decorations, paintings featuring nature and etc.)


GROUND FLOOR PLAN



TYPICAL UPPER FLOOR PLAN

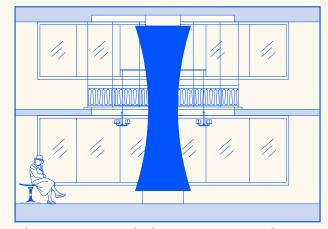


3 LOBBY CHRISTMAS PARTY

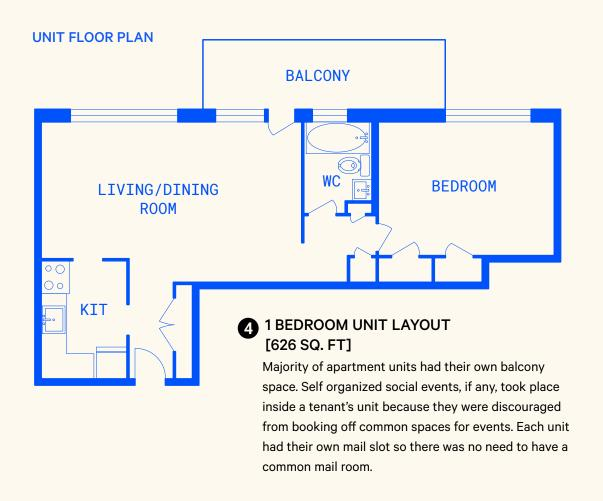


The building hosted a holiday party for residents every year. The lobby was the most social during this time.

3 LOBBY + UPPER LEVEL MEZZANINE



This area was not only the most spacious and unique, but also the most underutilized due to the lack of seating which discouraged people from hanging out.



5 TYPICAL CORRIDOR



The corridors were generally well lit and the floor was carpeted. However, according to building managers, this apartment was poorly maintained in comparison to others in the area.

3 UPPER LEVEL - OPEN TO BELOW



Tenants were not able to book the lobby space or upper level area and were discouraged from trying to organize gatherings in common spaces.

BUILDING STATS

CONSTRUCTION DATE: 1981

TOTAL FLOORS: 7

TYPOLOGY: AVERAGE RENT: MID-ARTICULATED ~\$950 (RGI = 30% OF INCOME) **\$\$\$\$\$** \$\$\$\$\$ **# BACHELOR: 148 TOTAL UNITS:** 247/247 SENIORS UNITS 6666 66666 #1BEDROOM: 87 66666 66666 #2 BEDROOM: 0

TOTAL SENIORS: 487/542 66666666666 666666666666 6666666666666 27

Legend



Key Observations

The Thorncliffe Park site was characterized by:


- This building is run by Toronto Community
 Housing (TCH), which provides subsidized
 housing based on a a rent-geared-to-income
 model
- This building contained a variety of social spaces and was also connected to a community centre allowing seniors to easily access amenities such as a library and swimming pool
- Seniors also enjoyed hanging out at a nearby mall
- The building provided classes and events for seniors on a regular basis (i.e. dance and exercise classes)
- There was a spacious lobby with seating and a visible mail area

Pain points: observed:

- On the upper levels, the elevator landing area was underutilized for the amount of space available
- Many residents would not leave their units, usually due to language barriers and mental health or mobility issues


SUCCESSFUL VS. UNSUCCESSFUL SPACES

1 GAMES/READING ROOM




The reading room is space for seniors to engage in quieter activities. The room was fairly small and could only accomodate a small number of people at one time.

3 EXERCISE ROOM




The exercise room was spacious and had a number of exercise machines (i.e. treadmills and stationary bikes) as well as seating. The gym equipment may be difficult for a senior with mobility issues to use.

2 LOBBY



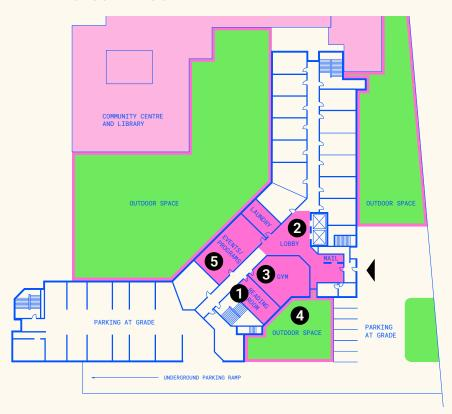
The lobby was observed to be an important social space where seniors greeted each other, interacted with building staff, and got their mail. There were several places to sit along the walls.

4 OUTDOOR SPACE

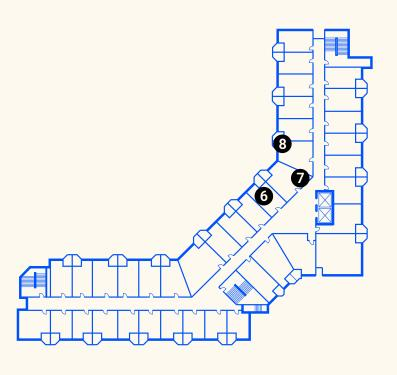


There was a courtyard and smaller outdoor space which had trees, plants, and benches for seating. This space appeared to be underutilized during colder months of the year, but offers a place for seniors to hang out in warmer weather.

GROUND FLOOR PLAN



TYPICAL UPPER FLOOR PLAN



5 ACTIVITY ROOM



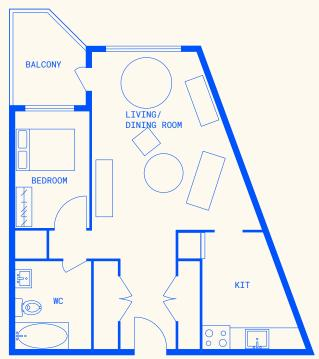
Nearly every day of the week, the building provided programs for seniors to socialize such as group exercise classes, bingo, cooking, and music related activites. Seniors could also use this room for more casual activities such as watching tv together.

6 CORRIDOR



The corridor was similar to the other building sites in terms of narrowness and being dully painted.

UNIT FLOOR PLAN



8 UNIT INTERIOR



MANY SENIORS DO NOT LEAVE THEIR APARTMENTS





BARRIER



MENTAL HEALTH



MOBILITY

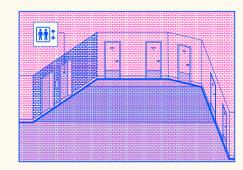
ISSUES

Residents and building staff expressed the need for more programming that is appropriate for various health levels (i.e. mental health, bed-bound, walker-bound, etc.) and more culturally appropriate activites.

1 BEDROOM UNIT LAYOUT [550 SQ. FT]

Apartment units were spacious with a generous amount of storage space as well. Tenants could customize and personalize their space to make it their own. Most units had their own balconies.

UNDERUTILIZED ELEVATOR LANDING SPACE



The elevator landing space was observed to be underutilized given its size and residents felt that there could be more opportunities for spaces like this to be animated with seating, greenery, and art.

Illustrated Literature Review

Methodology

In order to better understand how to address the issue of social isolation, a literature review was performed to generate a list of evidence-based design features that can be used when retrofitting existing high-rises to create more welcoming social spaces, increase social interactions, and reduce social isolation.

The design features that promoted sociability found in the literature range from features relevant to new buildings to features that can be easily implemented in a retro-fit of an existing building. From these features, 4 key themes emerged:



PERSONALIZATION

The ability to personalize and customize a space was noted to be an important design feature not only for encouraging socialization but to help seniors create the sense of "home" and belonging.



SOCIAL SPACES

Based on the literature review, there were a number of specifically programmed spaces that could be added to an existing building to better facilitate social interaction amongst seniors.



ACCESSIBILITY

When designing for seniors, it was important to consider various levels of mobility which appeared to be a major barrier for utilizing certain spaces in a building. Creating more accessible spaces would encourage seniors to explore their surroundings and be more engaged with the community.



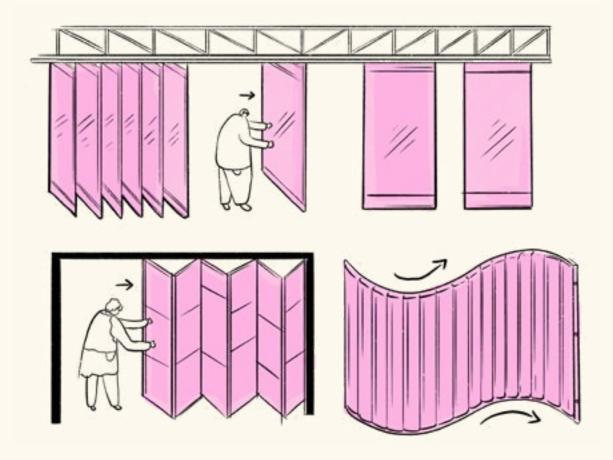
EMOTION + COGNITION

These are design features which can be used to manage negatives feelings associated with social isolation or methods of creating more uplifting and "happy" environments through design.



A Moveable Partitions

In both personal and social spaces, one feature highlighted as important by residents is the ability to make the space bigger or smaller by having movable walls.¹⁰⁻¹⁴ In personal spaces, this feature is more applicable for families with young kids, as it enables the space to grow with the family; however, for seniors, having movable walls in social spaces allows the space to be used for multiple activities in parallel.^{13,14} Furthermore, controlling the size of a social space enables residents to adjust the space for the size of a crowd. This is a key feature as a space that is too crowded will make residents feel like their personal space is being violated, an experience that often deters residents from participating in social activities. 10,11,14-20 On the contrary, in small groups one person not attending can make-orbreak a social event. Thus, being able to make a space smaller can help abate feelings of disengagement that may be pervasive in small groups. 9-14, 21

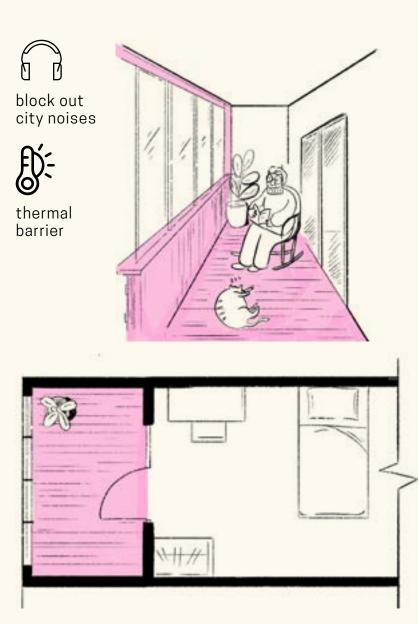




B Balconies And All Weather Enclosures

Balconies are important semi-private spaces where a resident can commune with nature or with chosen guests.³¹ Furthermore, it is an outward facing space that residents can decorate as an expression of their own identity, akin to a front yard.³¹ These two facts are important in understanding the significance of balconies as they simultaneously demonstrate that balconies are a space of mental reprieve but also of belonging where residents have an opportunity to express themselves.³¹ It is important to note that according to the literature, residents place significance in private balconies, but see shared balconies as less favourable.³²

In order for seniors to remain active and engage in activities, structures and services need to adapt to climate and extreme weather.³³ This is true at both the neighbourhood and building level. As it pertains to a building, this could include having semi-enclosed shelters in courtyards or covered gazebos where residents can stand and enjoy nature in the event that it is raining or snowing.^{11,33}

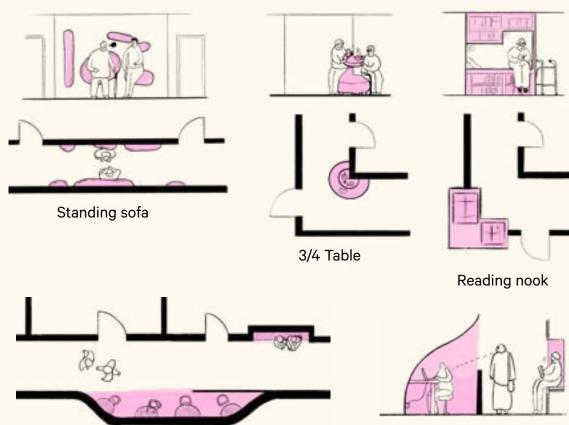




© Seating Near Doorways And In Hallways

Doorways have been shown to be key areas for random encounters in buildings.^{27,28} These are known as threshold spaces, which often define the intersection of two different parts of a living quarter (i.e. from the home to the hallway, from the lobby to the outside community, etc.).^{27–29} In these threshold spaces, it is not uncommon for residents to bump into each other and interact, thus they can be strategic areas for the placement of chairs where residents can sit and chat.^{27,28,30}

In addition to creating these alcoves throughout a building, simply providing seating in hallways can create areas where random social interactions can also occur. In addition to seating, it is suggested in the literature that having tables and art or other activities in hallways will further encourage social interaction, creating spaces known as "social corridors". In 35






Outdoor Spaces That Adapt To Seasons

Creating outdoor social spaces is a simple but effective way to stimulate random social encounters, as it builds off of residents natural inclination to commune with nature. In particular, placing social spaces at the end of a walkway or wherever an external walkway has a deadend is an effective way to not only maximize space, but build an outdoor, semi-private space for socializing.

In addition to promoting social interactions among residents, having outdoor social spaces at the end of a walkway can also invite members of the surrounding community to sit and interact with residents, enabling them to expand their social circle beyond those who live in the same building.^{9,11,14,25,27}

Although the literature discusses greenspace as a place where residents can get to know each other, it should be noted that even if residents don't have increased social contacts, simply being in green spaces causes residents to perceive that they have better social lives.²³ Though this initial study was published in 1980, studies published in 2019 demonstrate that greenspace does promote social cohesion.³⁷

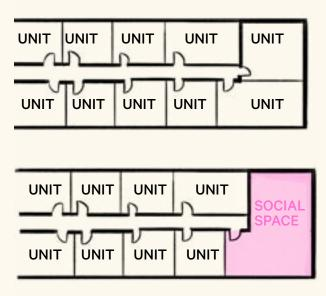




E End Of Hallway Social Spaces

Social spaces in buildings often go underused because of where they are placed—green spaces and party rooms on roofs are out of the line of sight of most residents, thus they go unnoticed and unused.^{10,17}

According to Hassan et al, one strategy for overcoming this lack of use is to place social spaces along the path of movement or near threshold spaces where residents are more likely to see them, such as near stairwells or elevators. Having these informal social spaces scattered throughout a building are important as they offer residents a respite from walking and enable them to randomly encounter and interact with neighbours who are also travelling to another destination. 15,24,38



Multipurpose Space

Spaces that offer shared activities enable residents to casually interact while also providing context for the interaction, which is a key facilitator in relationship forming.^{32,40} This serves as an excellent space for random social encounters for residents with similar interests.^{32,40}

Art Therapy



Card Games



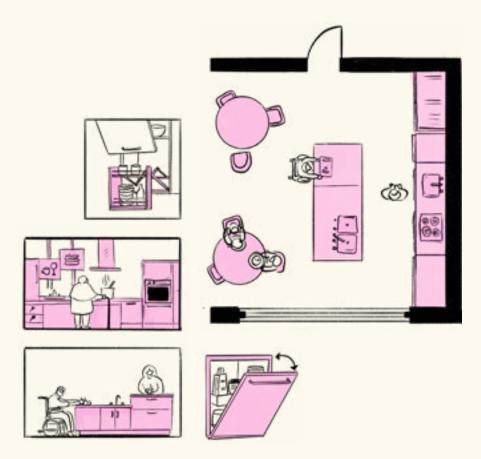
Potlucks





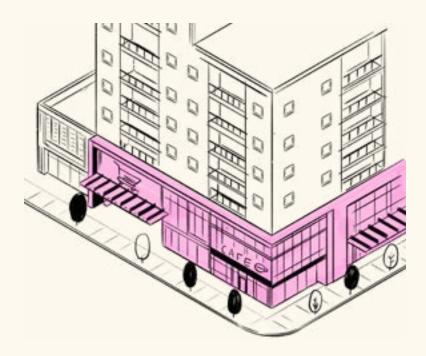
G Communal Cooking

Spaces that have sitting and dining areas allow residents to congregate for communal meals, which can be regular forms of socializing.¹⁵
Although time and resource intensive, food is often a great excuse for random social interactions as sharing a meal is invariably something that everyone has in common.¹⁵



Base Level Commercial

Having commercial space in the base of a building is not only good for socialization among residents, but also for socialization between residents and the community at large.^{21,23,33,39,41} This enables residents to expand their social networks and helps bring them into external social spaces.^{23,30,33,34,39}






Community Garden

Buildings with activities such as community gardens often generate other tenant driven initiatives, such as cooking classes.^{13,37} It should be noted that community gardens in particular are seen favourably among senior residents.²⁵

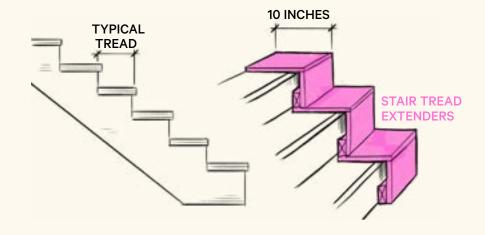






Longer Tread Stairs

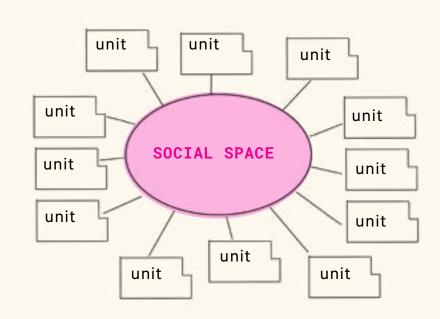
As individuals age, a major concern is the risk of falling as this can have many major health implications for seniors. In buildings, stairs are a target area insofar as reducing fall risk is concerned.²⁴ One of the reasons that seniors often slip and fall on stairs is because of the tread length; however, this can be abated simply by increasing the tread length of stairs to 10 inches.²⁴






Decrease Distance To Social Space And Cluster For 8-12 Units

According to Loring et al, as the distance to a social space increases, the number of friends and social interaction decreases.³⁵ Thus, in order to maximize social interactions it is important to design social spaces that are relatively equidistant to units.^{24,35} A strategy for overcoming this barrier is to consider apartments in clusters of 8-12 units.²⁰ By planning social spaces for these clusters, not only will you optimize distance, but you also create micro-communities that are often closer, more intimate, and more likely to flourish.^{9,11,25,31,39}



■ Colour + High Contrast Design

Having a colour that evokes the appropriate emotion in a given space is key in ensuring that a space is used for the intended design.^{15,25} It is also important to consider the changes in vision that alter a seniors ability to perceive colour.¹⁵ In general, it is important to use high-saturation colours to ensure that the true colour is perceived through aging eyes.^{15,25} Additionally, seniors usually find warm pastel colours comforting; however, Ivy et al emphasizes that this is not always the case and it is important to ask the seniors in a given building what they prefer.^{15,18,28,42} By using the right colours in social spaces, it will attract residents to spend more time there.



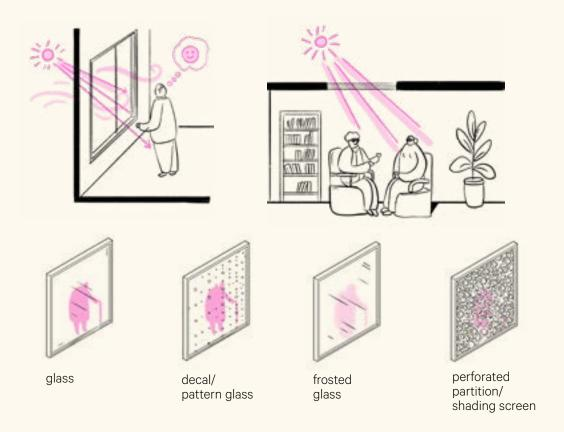


M Large Windows With Varied Light

Mental stress and sociability are inversely proportional: as you reduce stress, residents are more likely to want to socialize. Windows play a large role in reducing stress and promoting mental well-being in building residents. Not only does daylight have a strong positive effect on the psychological wellbeing of a resident, but fresh air and views of nature have also been shown to affect this as well.

Considering the impact that nature and large windows have on stress, it can be said that if common areas have windows and access to nature, then it's more likely that residents will choose to relax in common spaces. As residents spend more time in common areas, there is a higher likelihood that random social interactions can occur, which may develop into meaningful relationships with neighbours.^{11,15,25}


In addition to windows, overhead lighting can be used to create visual interest and make social spaces more appealing. By using pools of light instead of uniform overhead lighting, visual depth is created making spaces more interesting and appealing to residents.²⁵ It should be noted though that features that affect the senses should be monitored carefully as our senses change as we age, thus what may appear to be visually stimulating to some may actually be quite deterring for a senior with age-related vision problems.²⁶





Access To Real And Artificial Green Space

Greenspace is important in reducing mental stress and improving mood, as stated above.¹⁰ In areas where there is no greenspace, it has been shown that access to artificial greenspace, whether digital or through art, has a similar stress reducing effect.³⁴



• Increase Washroom Count In Common Areas

Frequent urination is often a barrier for seniors to participating in public social events. For seniors that experience this, it is important to know where washrooms are and to be able to easily navigate to them.³³ Some strategies to abate these concerns include having clear signage for washrooms in social spaces, ensuring that the path to washrooms are unobstructed, and publishing the location of washrooms in a place where seniors can access that information.³³





P Incorporate Therapeutic Elements And Materials In Common Spaces

Incorporating natural building materials in space design creates a feeling of being in nature and simulates the same positive aspects as being in a garden.²¹ In addition to natural materials, there are specific naturescapes that are considered 'therapeutic landscapes' and have been shown to have a positive effect on mental stress, such as mountains, gardens, water, and parks.³⁴ Additionally, images of pets and children have been shown to have a therapeutic effect and attract individuals.³⁴ By utilizing these landscapes in common areas with seating, it is likely to attract residents to common spaces, thus promoting random social encounters.^{15,21,24,34}







NATURAL BUILDING MATERIALS







THERAPEUTIC LANDSCAPES







PETS AND CHILDREN



Art In Hallways

Art in public spaces gives people the ability to experience complex emotions through observation and self reflection while sharing that experience with others. According to the literature, this improves wellbeing and gives people a sense of belonging. The presence of art is humanizing and having art in hallways and other public spaces creates a feeling of homeiness in public areas, making them more attractive for residents.



Reduce Noise

Noise is a deterrent to sitting and interacting in a given space.¹⁵ It increases stress and causes mental exhaustion, decreasing someone's willingness to be social.^{11,15,43} Noise in social spaces should be kept to a minimum to attract those who are sensitive to noise and, where applicable, architecture solutions to reduce noise should be implemented.





S Tactile Design

As we age, our sensory receptors change shape and our ability to perceive the world through multiple dimensions diminishes.²⁶ As such, architecture and interior design can be adapted to compensate for the loss in eyesight, hearing, touch, smell, and perhaps even taste to create a more comfortable living environment that enables seniors to interact in spaces beyond their apartment.²⁶ Some considerations, broken down by sense, are outlined in the figures to the right.

Appealing to these diminished senses will not only help seniors feel more welcome, but they have even been shown to have a therapeutic effect.²⁵ Thus, considering these sensory changes will have a net positive effect on the willingness of a senior to utilize a public or shared space.



Sight: full-spectrum lighting, surface articulation, furniture layout psychology, biodynamic illumination, period light intensity, sensor-responsive light-emitting handrails, colour contrast, and articulation



Smell: ODE, a fragrance-release system that emits food smells three times a day, smart wall and ceiling finishes that have photo-catalytic effects, absorbing confounding noxious smells, and scent emitters



Taste: having visual reminders of food helps combat the decrease in appetite associated with aging, such as see through walls/cut outs that create a visual sightline into a kitchen or shared/common eating spaces



Sound: white/pink noise, noise-cancellation speaker induction loops, and new sound absorbing fabrics finishes



Touch: Varied, contrasting, and richly articulated fabrics and finishes

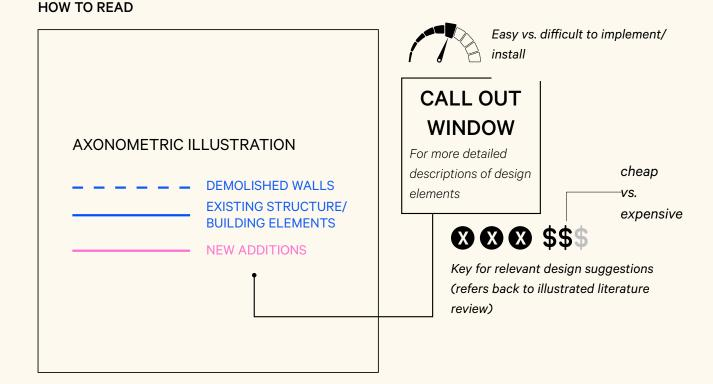
Imagined Configurations

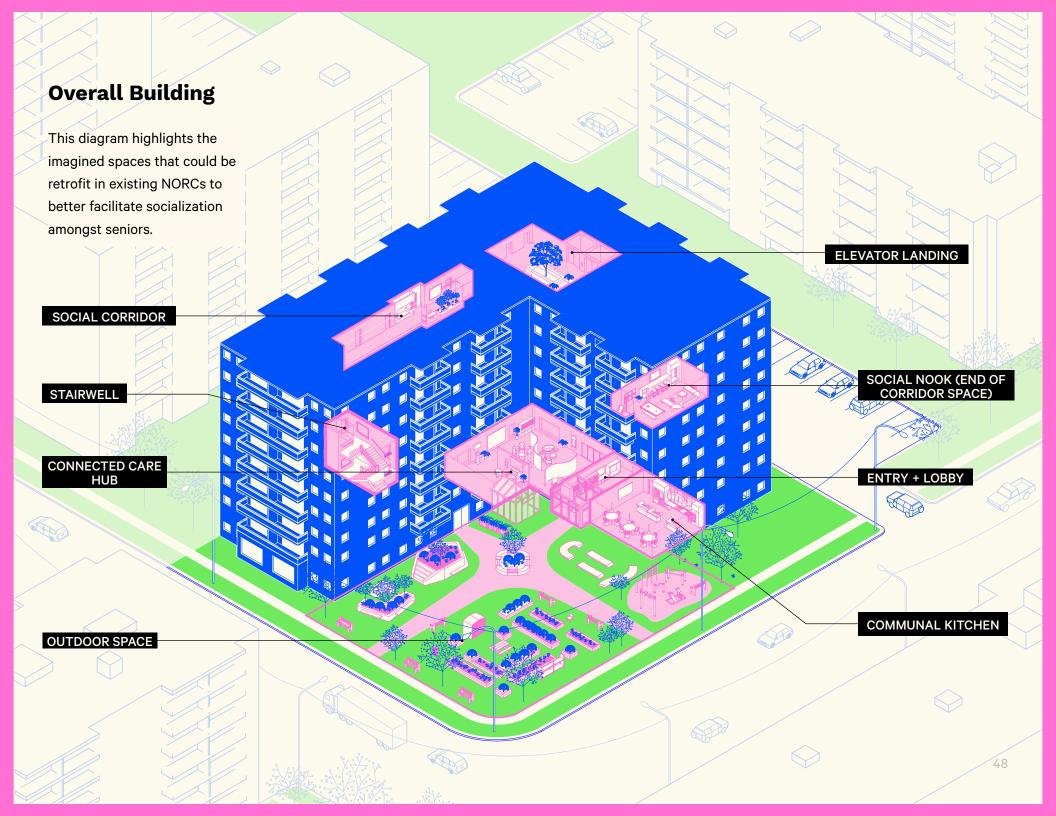
Methodology

In order to further expand on some of the ideas mentioned in the illustrated literature review, this section imagines a selection of spaces within a generic NORC and how they could be designed to better facilitate social interaction amongst seniors. The selection of these spaces were based on evidence-based findings from the literature review as well as pain points observed during in-person site visits of Toronto apartments.

The 8 spaces illustrated include:

- OUTDOOR SPACE
- ENTRY + LOBBY
- COMMUNAL KITCHEN
- COMMUNITY HEALTH HUB: LOUNGE
 - + VIRTUAL CLINIC
- SOCIAL CORRIDOR
- ELEVATOR LANDING SPACE
- SOCIAL NOOK (END OF CORRIDOR SPACE)
- STAIRWELL



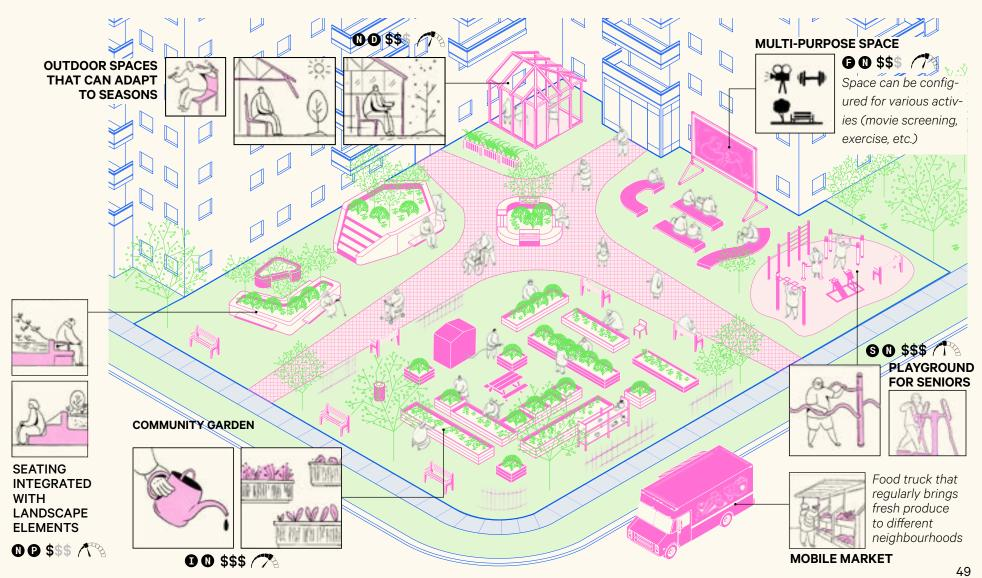


Outdoor Space

From the previous phases of research, access to nature is an important feature for both physical and mental well being. Based on the sites visited, as well as observations made during the general building audit, many of these outdoor spaces appear to be underutilized.

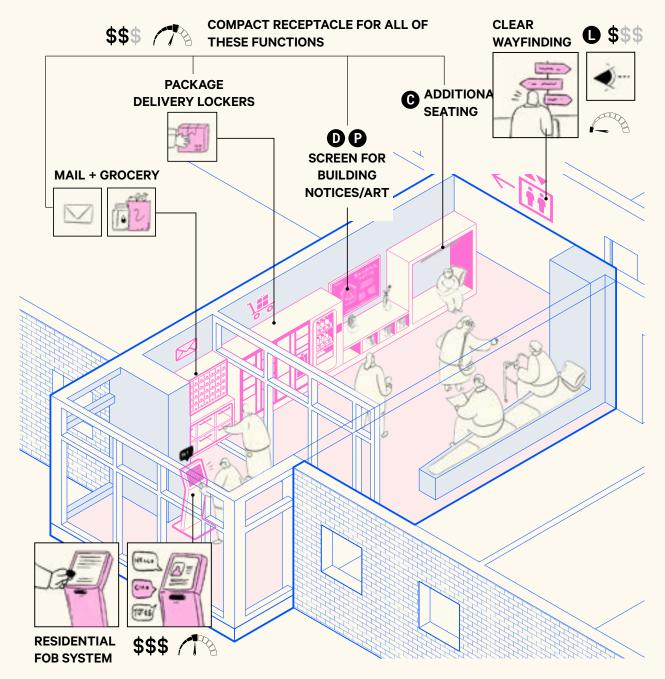
Outdoor spaces should include a combination of flexible unprogrammed space for various scales of gatherings to take place, but there are also specific programmed spaces, such as playgrounds and community gardens, which are effective for promoting socialization amongst seniors.

Enclosures that can adapt to different seasons would also be useful in a city such as Toronto.



Entry + Lobby

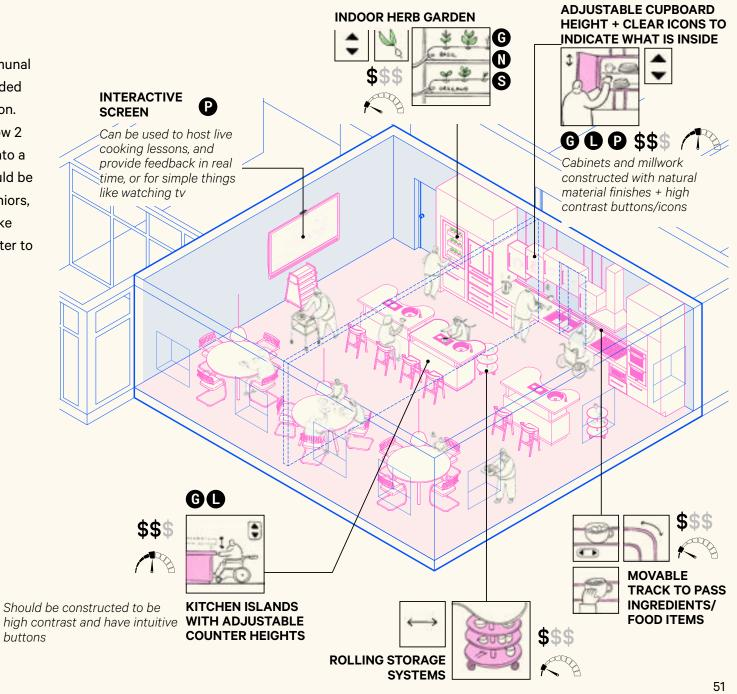
This scheme was modelled based on the scale and quality of space observed in Site A: South Parkdale in PART II. Entrances could be improved by introducing a digital assistant that would greet tenants upon entry and notify them of any mail or packages available for pickup. An efficient receptacle could be designed to house easily accessible mail, package, and grocery deliveries, as well as more places for seniors to sit.



Based on the literature review, a communal kitchen was identified as a recommended social space for senior social interaction. The goal of this diagram is to show how 2 apartment units could be converted into a communal kitchen and the ways it could be outfitted to be more accessible for seniors.

focussing on mobility and ways to make the space more flexible and able to cater to

different needs.

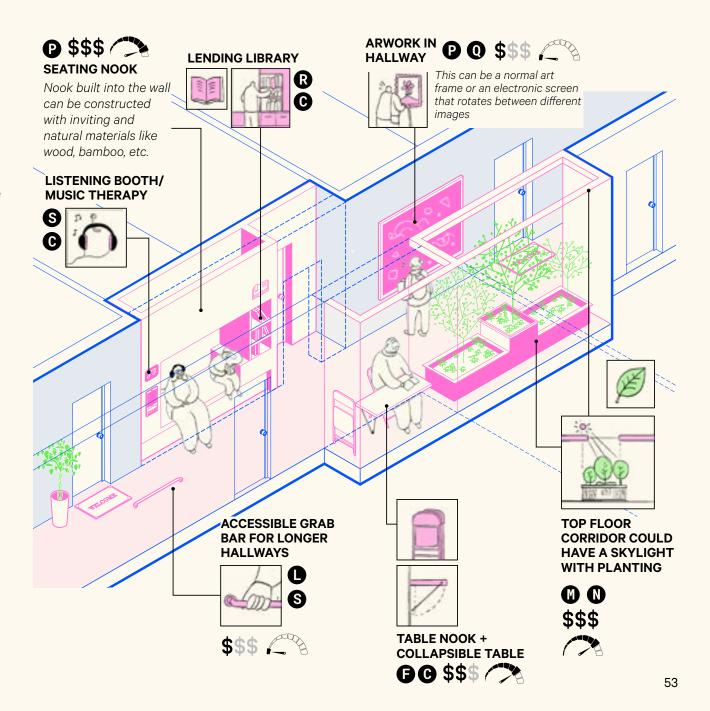


Connected Care Hub

The Connected Care Hub is a designated social **MULTIPURPOSE VISUAL ACCESS FLEXIBILE SEATING** space which many NORCs in Toronto do not have. + INTERACTIVE FROM OTHER **G** \$\$\$ However, a lounge would provide multi-purpose **SCREEN SPACES** Seating that can easily be moved Can be used to space for many different types of gatherings to around and configured for various project artwork occur as well as house a number of services that activities and group sizes created by seniors, influence the health and wellbeing of senior tenants. soothing images, or interactive classes with live feedback The virtual clinic, an extension of the lounge SHUTTLE BOOKING space, would provide seniors with direct access to \$\$\$ 1 **KIOSK** healthcare needs and the ability to communicate Allows seniors to with healthcare practitioners without the need to book a shuttle to their travel to doctor's office. emergency contact, local mall, doctor, vet, etc. For more detailed information on the **DIGITAL** CCH, please see the AMS + NORC: CONCIERGE • Interfaces should **Connected Care Hub Report** be high-contrast and easy to navigate \$\$\$ 1 **SCOOTER CHARGE** STATION + \$\$\$ 1 **WALKER PARKING** STREET, MISSEL The course of Throughtening MOVEABLE PARTITIONS **VIRTUAL DIGITAL** + SOUND ABSORBING **CONSULTATION ASSISTANT** MATERIALS Interfaces should Virtual visits be high-contrast with allied health and easy to professionals navigate **ARS** \$\$\$ /\ 52

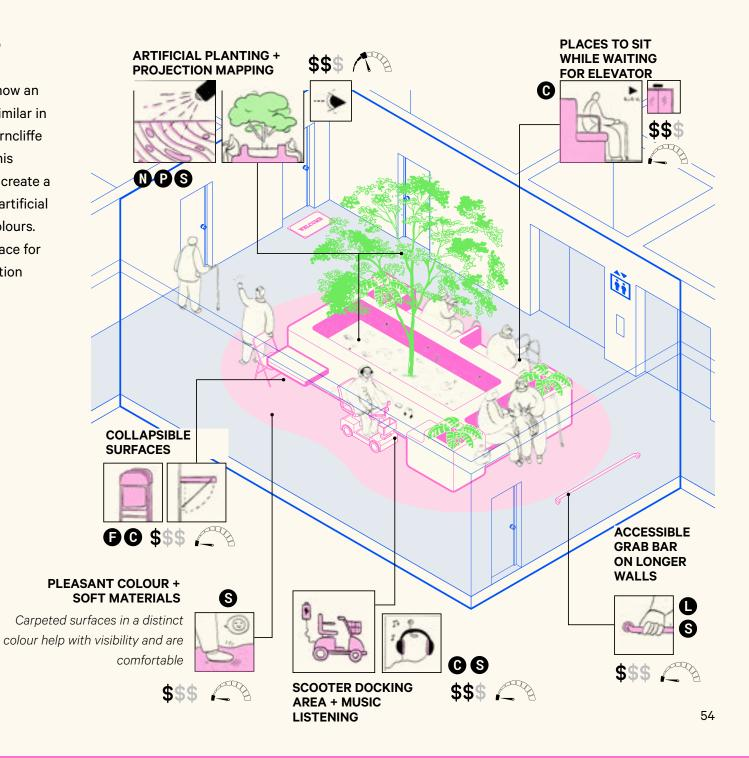
Social Corridor

Corridors are an essential circulation space that connects a tenant to their unit. In many buildings, corridors are not likely to be used for socializing and many would be considered unpleasant to hangout in for long periods of time. Strategies to make corridors more social could be to provide seating nooks and flexible gathering spaces for casual encounters and conversation. Corridors are often overlooked for their potential to become active spaces for interaction and getting to know one's neighbours.



Elevator Landing Space

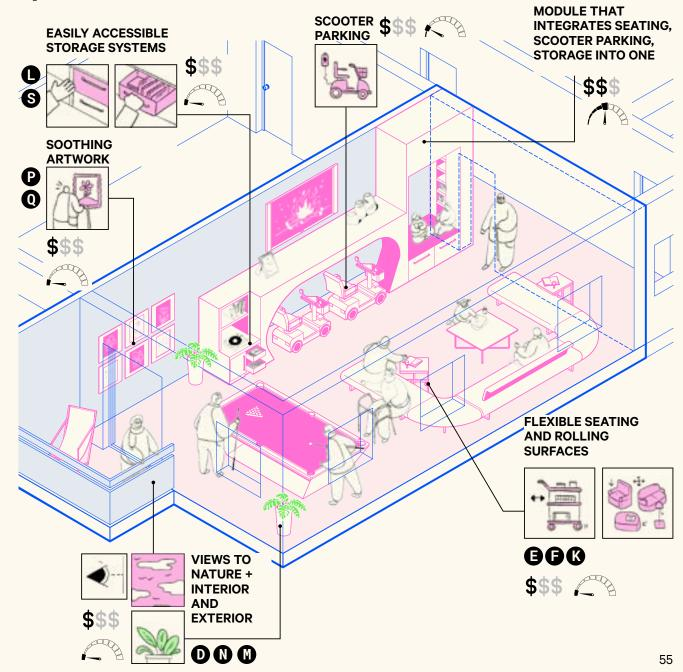
The goal of this diagram is to visualize how an underutilized elevator landing spaces, similar in scale to the one observed in Site C: Thorncliffe Park in PART II, might be activated. In this space, there could be an opportunity to create a more therapeutic environment through artificial planting, seating, softer textures, and colours. This could become a casual hangout space for seniors centralized around a key circulation space.



Social Nook (End of Corridor Space)

This diagram illustrates how a residential unit at the end of a hallway could be converted and designed to provide a social space.

Based on the site visits conducted, the absence of social spaces on upper floors of the apartments were evident. Social spaces, if any, were mostly clustered on the ground floor. This scheme shows the "end of corridor" social space, which can be implemented throughout various levels of a building and both distributes and improves overall accessibility to social spaces.

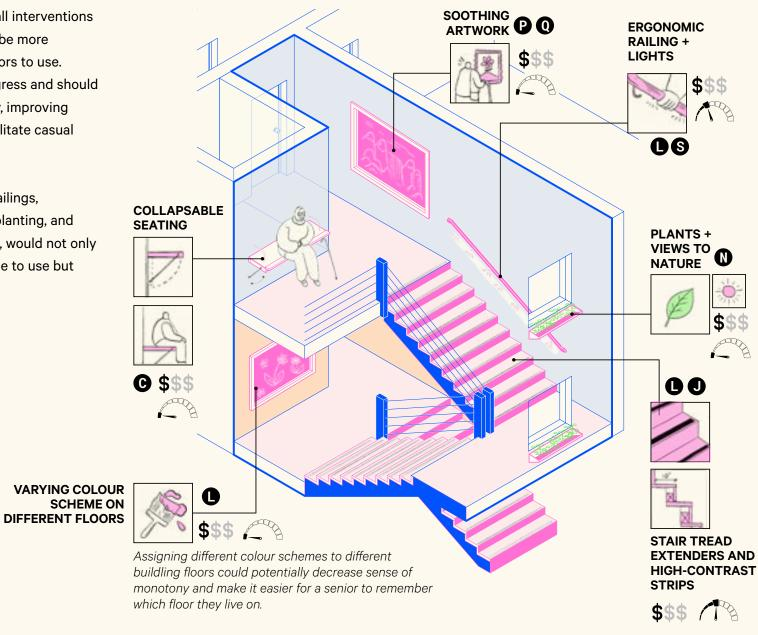


Stairwell

This diagram illustrates how small interventions could allow a typical stairwell to be more accessible; and pleasant for seniors to use.

While a stairwell is a means of egress and should not be overcrowded with activity, improving the overall ease of use could facilitate casual encounters.

Elements, like more ergonomic railings, high-contrast design elements, planting, and extending the tread of each step, would not only make the stairwell more enjoyable to use but also safer for seniors.



References

- Government of Canada, S. C. Census Profile, 2016 Census Toronto, City [Census subdivision], Ontario and Ontario [Province]. https://www12.statcan.gc.ca/census-recensement/2016/dp-pd/prof/details/page.cfm?Lang=E&Geo1=CSD&Code1=3520005&Geo2=PR&Code2=35&SearchText=Toronto&SearchType=Begins&SearchPR=01&B1=All&GeoLevel=PR&GeoCode=3520005&TABID=1&type=0 (2017).
- National Seniors Council. Report on the Social Isolation of Seniors, 2013-2014. https://www.canada.ca/en/national-seniors-council/programs/publications-reports/2014/social-isolation-seniors.html (2014).
- 3. Holt-Lunstad, J., Smith, T. B. & Layton, J. B. Social Relationships and Mortality Risk: A Meta-analytic Review. *PLOS Med.* 7, e1000316 (2010).
- 4. Eberhard, J. P. Applying Neuroscience to Architecture. *Neuron* 62, 753–756 (2009).
- Edelstein, E. A. & Macagno, E. Form Follows Function: Bridging Neuroscience and Architecture. in Sustainable Environmental Design in Architecture: Impacts on Health (eds. Rassia, S. Th. & Pardalos, P. M.) 27–41 (Springer New York, 2012). doi:10.1007/978-1-4419-0745-5_3.
- 6. Nanda, U., Pati, D., Ghamari, H. & Bajema, R. Lessons from neuroscience: form follows function, emotions follow form. *Intell. Build. Int.* **5,** 61–78 (2013).
- 7. Rios, P., Montgomery, C., Dominguez, O., Aristova, E. & Hessami, C. Designed to Engage. (2018).
- 8. Williams, J. Designing Neighbourhoods for Social Interaction: The Case of Cohousing. Williams J 2005 Des. Neighb. Soc. Interact. Case Cohousing J. Urban Des. 10 2 Pp 195-227 ISSN 13574809 10, (2005).
- 9. Hunt, M. E. The Design of Supportive Environments for Older People. J. Hous. Elder. 9, 127–140 (1992).

- 10. Modi, S. Improving the Social Sustainability of High-Rises. (2014).
- 11. Rios, P., Montgomery, C., Dominguez, O., Aristova, E. & Hessami, C. Designed to Engage.
- 12. Gang, J. Three Points of the Residential High-Rise: Desinging for Social Connectivity. CTBUH 2015 N. Y. Conferece 78–85 (2015).
- Kuo, F., Sullivan, W., Coley, R. & Brunson, L. Fertle ground for community: Inner-city neighbourhood common spaces. Am. J. Community Psychol. 26, 823–851 (1998).
- 14. Whitzman, C. Social Infrastructure in Tall Buildings: A Tale of Two Towers. CTBUH J. (2001).
- 15. Dilani, A. The Influence of Design and Architecture on Health. (2012).
- 16. Farrelly, L. New Visions: Re-imagine Ageing RIBA Design Competition 2013. Archit. Des. 84, 112–121 (2014).
- 17. Dominguez, S. Living Up Or Living Apart? Addressing the Social Consequences of High-Rise Living. 59.
- 18. Devlin, A. S. Housing for the Elderly: Cognitive Considerations. Environ. Behav. 12, 451–466 (1980).
- 19. Harris, H., Lipman, A. & Slater, R. Architectural Design: the Spatial Location and Interactions of Old People. Gerontology 23, 390–400 (1977).
- 20. Bakos, M., Bozic, R., Chapin, D. & Neuman, S. Effects of Environmental Changes on Elderly Residents' Behavior. Psychiatr. Serv. 31, 677–682 (1980).
- 21. Peters, T. Socially inclusive design in Denmark: the maturing landscape. Archit. Des. 84, 46–53 (2014).

- 22. Bronstein, L. & Kenaley, B. Learning from Vertical NORCs: Challenges and Recommendations for Horizontal NORCs. J. Hous. Elder. 24, 237–248 (2010).
- 23. Alidoust, S. & Bosman, C. Planning for an ageing population: links between social health, neighbourhood environment and the elderly. Aust. Plan. 52, 177–186 (2015).
- 24. Hassan, O. Social Architecture: Aging in Community. (Carleton University, 2016). doi:10.22215/etd/2016-11605.
- 25. Regnier, V. & Denton, A. Ten new and emerging trends in residential group living environments. Neurorehabilitation 25, 169–88 (2009).
- 26. Mazuch, R. Sense-Sensitive Design for the Ageing. Archit. Des. 84, 108–111 (2014).
- 27. Al-Kodmany, K. Planning guidelines for enhancing placemaking with tall buildings. Int. J. Archit. Res. ArchNet-IJAR 12, 5 (2018).
- Brown, S. C. et al. The Relationship of Built Environment to Perceived Social Support and Psychological Distress in Hispanic Elders: The Role of 'Eyes on the Street'. J. Gerontol. B. Psychol. Sci. Soc. Sci. 64B, 234–246 (2009).
- Finlay, J. M. & Kobayashi, L. C. Social isolation and loneliness in later life:
 A parallel convergent mixed-methods case study of older adults and their residential contexts in the Minneapolis metropolitan area, USA. Soc. Sci. Med. 208, 25–33 (2018).
- 30. Brennan, P. L. & Moos, R. H. Physical design, social climate, and staff turnover in skilled nursing facilities. J. Long Term Care Adm. 18, 22–7 (1990).
- 31. Tavakoli, A. SUPPORTING FRIENDLIER, MORE NEIGHBOURLY MULTI-UNIT BUILDINGS IN VANCOUVER. 53.
- 32. Talbot, J. F. & Kaplan, R. The Benefits of Nearby Nature for Elderly Apartment Residents. Int. J. Aging Hum. Dev. 33, 119–130 (1991).

- 33. Fitzgerald, K. G. & Caro, F. G. An Overview of Age-Friendly Cities and Communities Around the World. J. Aging Soc. Policy 26, 1–18 (2014).
- 34. Cheng, S. P., Wang, T. F., Tang, F. I., Chu, N. K. & Chen, I. J. The influence of high-rise residence on physical activity and quality of life among older people with leprosy in a retirement community. Ageing Soc. 34, 90–105 (2014).
- 35. Loring, W. C. DESIGN FOR A NEW HOUSING MARKET: THE OLD. Archit. Forum 114, 6 (1961).
- 36. Loring, W. C. Design for a new housing market: the old. 6.
- 37. Jennings, V. & Bamkole, O. The Relationship between Social Cohesion and Urban Green Space: An Avenue for Health Promotion. Int. J. Environ. Res. Public. Health 16, 452 (2019).
- 38. Akan, E. Ö. & Ünlü, A. Behavioral responses of the elderly regarding spatial configuration: An elderly care institution case study. 12, 15 (2015).
- 39. Holland, M. Community and High-Density Housing: An Architecture of Social Capital. 101.
- Nordin, S. et al. The physical environment, activity and interaction in residential care facilities for older people: a comparative case study. Scand. J. Caring Sci. 31, 727–738 (2017).
- 41. Blumberg, M. T., Jones, P. & Nesbitt, M. Community Approaches to Meet Residents' Needs in an Affordable Public Housing Community. J. Hous. Elder. 24, 413–429 (2010).
- 42. Ivy, R. A. Centers of community: neighbourhoods are improved by new buildings with a combined social, civic, and educational purpose. Architecture 84, 65 (1995).
- 43. Cerruti, M. S. & Shepley, M. M. The Effects of Spatial Enclosure on Social Interaction Between Older Adults With Dementia and Young Children. HERD Health Environ. Res. Des. J. 9, 63–81 (2016).